

Journal of Pharmaceutical Research International

33(49B): 356-365, 2021; Article no.JPRI.73708

ISSN: 2456-9119

(Past name: British Journal of Pharmaceutical Research, Past ISSN: 2231-2919,

NLM ID: 101631759)

Assess the Stress Level among Spouses of Alcoholics and Spouses of Non- Alcoholics in a Hospital at Avadi, Chennai

A. R. Bharathi^{1*}

¹Department of Nursing, Bharath Institute of Higher Education and Research, Selaiyur, Chennai-600073 Tamil Nadu, India.

Author's contribution

The sole author designed, analysed, interpreted and prepared the manuscript.

Article Information

DOI: 10.9734/JPRI/2021/v33i49B33374

Editor(s):

(1) Dr. Aurora Martínez Romero, Juarez University, Mexico.

<u>Reviewers</u>

(1) Mehdi Fakour, Young Researchers and Elite Club, Iran. (2) Kousik Das Malakar, Central University of Haryana, India.

Complete Peer review History: https://www.sdiarticle4.com/review-history/73708

Original Research Article

Received 02 September 2021 Accepted 12 November 2021 Published 15 November 2021

ABSTRACT

The addiction leads to the usage of unconscious purposive abused substances like alcohol and these harms to the self, family and society also. Most of the abuse substances result in mental instability such as depression, major personality disorder, anxiety disorders and dysthymia. The alcoholism is the predominant abused compound and makes very harder life in India and throughout worldwide. Among them, their spouses are most affected beings than any others and they face severe negative impacts on mental and physical health. The present study aimed to analyses the stress created and the successive management in alcoholic spouses compared to the wives of non- alcoholics. The non-experimental, comparative study was includes totally, 70 women (alcoholic and non- alcoholic spouse, 35 each) using non-possibility convenient sampling method at a government hospital, Chennai, Tamil Nadu. The analysis was done using geographical, demographical variations and stress was assessed based on the Sheldon Cohen parameters. The data was collected and statistically evaluated. The study was framed based on Betty Newman system theory. The study also showed that the spouses of alcoholics faced severe stress level due to domestic violence. This study also showed that they need adequate medical and psychological care from society.

Keywords: Addiction; stress level; alcoholism domestic violence.

1. INTRODUCTION

Chronic abuse of alcohol adapted to broadminded and regularly fatal disease. It's primary factor for severe emotional and personal disorder. It has many negative impacts on health, familial, social concerns related with the criminal and legal problems. It has direct divesting effects on productivity and economy of the nation. The complete wipe of the addiction of any type of materials need a strong planned and designed strategies from every corner of the problem. The alcoholism resulted in manv consequences and severe psychological impacts on the family members. Spouses of the alcoholics are the primary victims that prone for such severe attacks. Globally, 40% of people have not attained full drug effects for clearing any diseases due to alcoholism. The 3.5% people are disabled and 15% of the death caused by consuming alcohols [1,2]. Apart from, the physiological problems, the alcohol had high impacts on the mental stability of the individual and the severe addiction results in more complicated disorders [3,4]. The alcoholism found in most of the males than the females in our country. Since, they are most vulnerable for a kind of stresses including financial, familial and psychological origin. It also reduce the selfesteem and confidence of the individuals [5]. Due to modernization of the life style, the alcoholism become as a social pride and the excessive drinking could be a cause of starting point for a number of social evils [6]. The people irrespective of the age, region, socio economic backgrounds become severely addicted with alcohol without knowing about their self [7]. The alcohol prevalence varies within 7 to 75 % in different Indian states [8]. The alcoholic married individuals' maximally reveal their distress on each other than the non- alcoholic ones [9]. This resulted aggressive behavior communications and become a complete burden for the spouses [6]. The mental disability due to the stress and the aggressiveness lead to the psychological depression, hate, self- misfortune evasion of public associates, tiredness - both physically and mentally [9]. The current study aimed to analyses the stress levels found in companions of alcoholics and non-alcoholics.

2. METHODOLOGY

2.1 Setting of the Study

The present study was conducted in Government Hospital in Chennai. Seventy patients (spouse of

alcoholics and non- alcoholics. 35 each) were selected for the study from outpatient department and inpatient ward from the hospital.

The samples were selected using Non-likelihood accessibility sampling technique. ICD 10 criteria were followed for selection of the participants, knowing Tamil or English were used as the inclusion criteria. The women with any kind of psychiatric problems, not- willing women were excluded from the study. The questions were based on the age, educational status, and type of family, monthly income, occupation, number of children, religion, duration of marital life, area of living, history of domestic violence and duration of alcohol consumption. The Sheldon Cohen superficial stress scale -14 items observed stress scale is the most widely used psychological instrument for measuring the perception of stress. Prescription modified stress scale it may be used by everyone. In this scale 7 items are positively stated for those items reversing the score of the negative items. Those items are 4,5,6,7,9,10 and 13 items. Information collected by using interview technique [10,11]. The study was designed from the results obtained from the pilot study and both were approved by the Medical Superintendent. Standard deviation and Mean used to assess the level of stress. Chi-square test used to associate the level of stress with their selected demographic data.

3. RESULTS AND DISCUSSION

The most of the participants (62.86%) were in 31-40 years age followed by group, aged between 20-30 years (22.86%). The participants above 40 years were few among (4.28%) them.

The 68.57% of the study participants were from nuclear family and 31.42% were living in the joint family. Non- alcoholic spouse, 65.71% from nuclear family and 34.28% of them were belonged to joint family.

42.86% were living since 11 and above years with their husbands and 6-10 years (22.86%), the data represented in Table 4 and Fig. 3.

42.86% of alcoholic wives had 2 children and 28.57% had 3 or more children. 20% of them were without any children. The income of the participants was showed in Table 5.

Table 1. Socio demograhic variables of the participants

S.no	Variation in	Wives of	alcoholic's (n=35)	Wives of nor	Wives of non-alcoholic's (n=35)		
	population	Frequency	Percentage (%)	Frequency	Percentage (%)		
1.	AGE (Years)						
	20-30	9	24.86	16	42.85		
	31-40	22	62.86	13	37.14		
	41-50	5	14.28	5	14.28		
	51 and above	0	0.00	2	5.71		

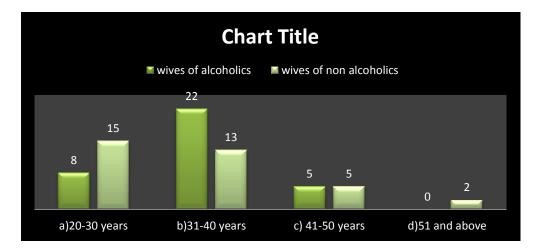


Fig. 1. Age- wise details of the study participants

Table 2. Family- wise distributions of the participants

S.no	Variation in	Wives of	alcoholics(n=35)	Wives of non- alcoholics(n=35)		
	population	Frequency	Percentage (%)	Frequency	Percentage (%)	
2.	Family type					
	Nuclear	24	68.57	23	65.71	
	Joint	11	31.42	12	34.28	

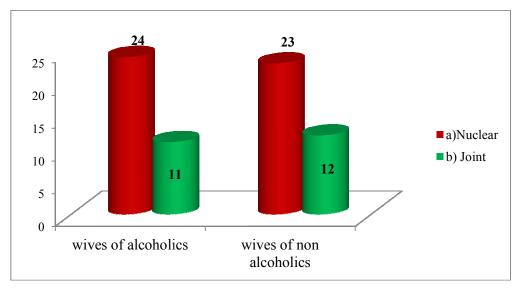


Fig. 2. Family-based distribution

Table 3. Marital lives (in years)

S.	Duration of Marital	Wives of a	lcoholics(n=35)	Wives of non- alcoholics(n=35)		
No	Life (years)	Frequency	Percentage (%)	Frequency	Percentage (%)	
3.	0-5	8	22.86	10	28.57	
	6-10	12	34.28	9	25.71	
	11 and above	15	42.86	16	45.71	

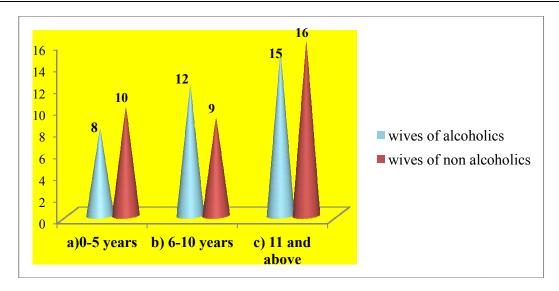


Fig. 3. Type of family in participants

Table 4. Number of children in the studied participants

S.NO	Number of Children	Wives of a	Icoholics(n=35)	Wives of non- alcoholics(n=35)		
		Frequency	Percentage (%)	Frequency	Percentage (%)	
4.	No children	4	11.43	7	20	
	1	6	17.14	4	11.73	
	2	15	42.86	12	34.28	
	3 and above	10	28.57	12	34.28	

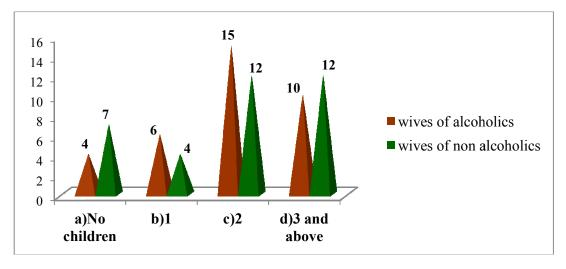


Fig. 4. Allotment of wives based on children

Table 5. Details of the monthly income of the study participants

S.NO	Monthly Income	Wives of a	coholics(n=35) Wives of non- alcoholics(n=35)		Wives of alcoholics(n=35)		
		Frequency	Percentage (%)	Frequency Percentage (%			
5.	<3000rs	5	14.28	13	37.14		
	3001-5000rs	14	40	10	28.57		
	5001-7000rs	12	34.28	5	14.28		
	7001 and above	4	11.43	7	20		

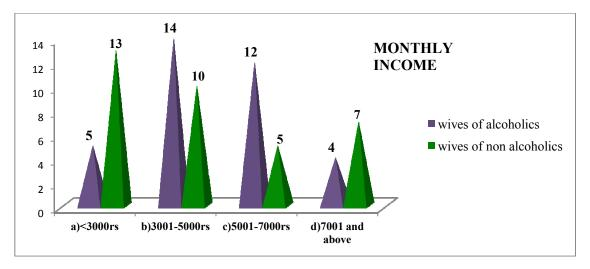


Fig. 5. Details of monthly income

Table 6. Association between Age and level of stress

AGE	NO	Mean	SD	MEDIAN<	MEDIAN >	CHI	-SQUARE
						Value	Result
20-30 yrs	8	38.5	45.5	5	3	0.92	Not
31-40	22	38.63	137.1	11	9		significant
41-50	5	36	24.3	3	2		· ·
51 and more	_	-	-	_	_		

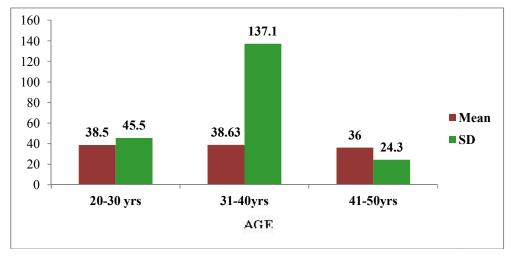


Fig. 6. Association between age and level of stress

The results showed that the age group between the 31- 40 years of women felt higher level of the stress due their alcoholic husbands Table 7.

The present study also analyzed for the family level stress in the wives of alcoholics (Table 8). No significant association between levels of stress to the nature of family using chi square value 0.50.

The stress level increased with children in alcoholic families (Table 9) but, the relationship was not statistically significant (chi square value 0.71).

The chi- square value 0.63 of the wives of alcoholic's level of stress with the number of children shows no significant association. The present study aimed to evaluate the stress level felt by the wives of the alcoholics compared to the non- alcoholic patients in Psychiatric outpatient department of the Government Hospital. The study showed that the majority of the women in alcoholic family faced severe stress than their opponents. This is correlated with the previous study carried by the Saraswathi et.al (2010) and related previous studies [11-13].

Table 7. Accession between type of family and level of stress

Type of	No	Mean	SD	Median<	Median >	Ch	i-square
family						Value	Result
Nuclear	24	38.08	148.05	13	11	0.50	Not
Joint	11	38.45	65	6	5		significant

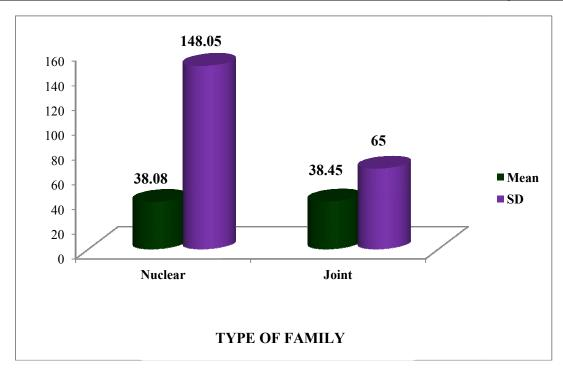


Fig. 7. Between the type of family and level of stress

Table 8. Connotation between marital life and level of stress

Marital life	No	Mean	SD	Median<	Median >	Chi	-square
						Value	Result
0-5 yrs	8	37.6	44.5	4	4	0.71	Not
6-10 yrs	12	40.4	75.14	6	6		significant
11 and above	15	36.73	86.9	8	7		· ·

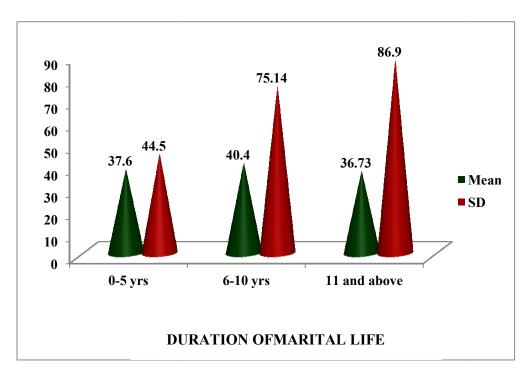


Fig. 8. Association between marital life and level of stress

Table 9. Association between number of children and level of stress

No.ofchlidren	No	No Mean SD Median<	Median >	Ch	Chi-square		
						Value	Result
No children	4	36.25	18.38	2	2	0.63	Not
One	6	35.6	30.14	3	3		significant
Two	15	37.8	89.4	8	7		J
3 and more	10	37.1	56.4	7	3		

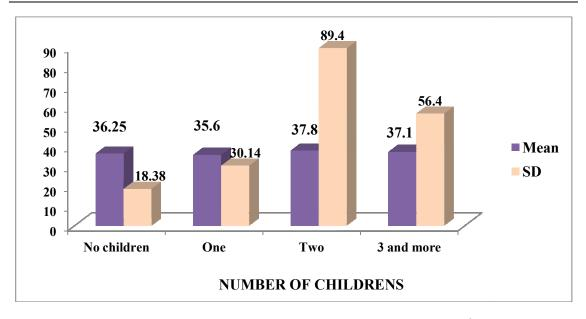


Fig. 9. Relationship between children and stress level in alcoholic families

Table 10. Monthly income Vs. level of stress

Monthly	No	Mean	SD Median<	Median >	Chi-square		
income						Value	Result
<3000	5	42.2	28.53	3	2	0.04	Significant
3001-5000	14	38.5	84.75	9	5		· ·
5001-7000	12	35.8	66.62	8	4		
7001 and above	4	39	19.7	2	2		

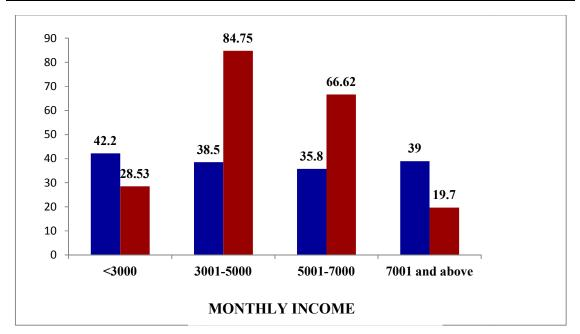


Fig. 10. Monthly income Vs. Ilevel of stress

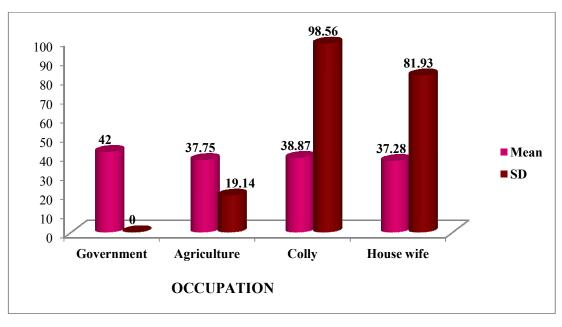


Fig. 11. Occupation vs. level of stress

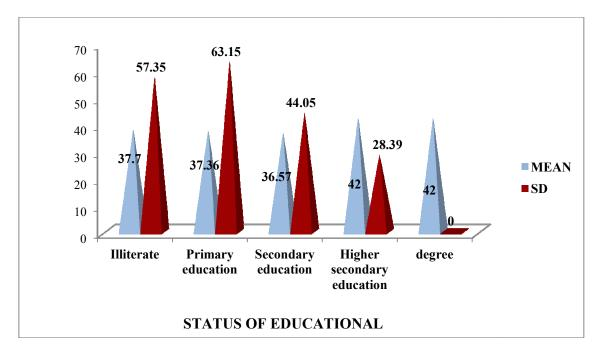


Fig. 12. Educational status Vs. level of stress

The stress level on alcoholic family members was associated with the religion they were followed. The Chi-Square 0.09 shows that there is no significant relationship between educational status and level of stress in wives of alcoholics. Similarly, Breathe (2007) also showed that the most of the wives due to alcoholism, prone for trivial psychological stress and social burden [13] and similar to a study conducted in Canada [14]. Our study showed a clear difference in stress level between the alcoholic and non- alcoholic spouses and correlated with the previous study, conducted in Hanumanahalli village of Karaka state, India [15]. Our study also revealed that they had a number of physiological disorders such as genital disease, cardio vascular problems and psychometric disorders like stress, anxiety. This report was similar to the study conducted in Japan. This also revealed that the occurrence of familial and social violence due to alcoholism [16-19]. Families of alcoholic'swere suffered from financial troubles, anxiety, insecurity. experience guilt, distress. delinguency, resentment, shame, isolation and violence.

4. CONCLUSION

The present showed that the need of adequate psychological counseling to the spouses of the alcoholics, since, they face severe stress due to familial violence.

CONSENT

As per international standard or university standard, patients' written consent has been collected and preserved by the author(s).

ETHICAL APPROVAL

As per international standard or university standard written ethical approval has been collected and preserved by the author(s).

COMPETING INTERESTS

Author has declared that no competing interests exist.

REFERENCES

- Sharma SS. Social coping strategies among wives of alcoholics. Journal for nurses of India. 2009;10(10):11-13.
- 2. Cavanagh J, and Masterton G. Suicide and deliberate self harm; 2004.
- Nimesh G Desai, Murthy P. A clinical cross sectional study of alcohol dependence and other concurrent diagnosis on DSM III multi axial classification. Paper Presented at 40th Annual National Conference of Indian Psychiatry Society, Cuttak; 1988
- 4. Balaraman G, Ashok M, Satheesh Kanna V, Palanisamy KD, Devaki T.

- Chemotherapeutic effect of Farnesol against N-Diethyl Nitrosamine (DEN) Induced Experimental Hepatocellular Carcinoma in Rats; 2018.
- Niraja Ahuja. Text book of post graduate psychiatry. 2nd edition. Volume: 1. New Delhi. Jaypee Brothers Publication; 2006.
- 6. Parsons T. Alcoholism and its effect on the family. All Psych Journal. 2003;14.
- Kathy Neeb. Text Book of Fundaments of Mental Health Nursing, 2nd ed. Philedelphia: Fa Devi's Company. 2001;164-165.
- 8. Rahbari A, Fakour M, Hamzehnezhad A, Vakilabadi MA, Ganji DD. Heat transfer and fluid flow of blood with nanoparticles through porous vessels in a magnetic field: A quasi-one dimensional analytical approach. Mathematical Biosciences. 2017;283:38-47.
- Cohen S, Kamarck T, Mermelstein R. A global measure of perceived stress. Journal of Health and Social Behavior. 1983:24:385-396.
- Elizabeth M Varcarolis. Essentials of Psychiatric Mental Health Nursing" China: Elsevier Publishers; 2009.
- 11. Murthy P, Manjunatha N, Subodh BN, Chand PK, Benegal V. Substance use and addiction research in India. Indian J Psychiatry 2010;52(Suppl S3):189-99.
- Saraswathi, Ganesh Chathrdhi, Revathi M R. Women married to alcoholics. Kottayam

- district,K erala. Kerala Nurses Journal. 2010;1(2):45–47.
- Sheikholeslami M, Hatami M, Ganji DD. Micropolar fluid flow and heat transfer in a permeable channel using analytical method. Journal of Molecular Liquids. 2014;194:30-36.
- Revathi. How Women cope with Alcoholic husband Husbands in Chennai. The Nursing Journal of India. 2007;4.
- 15. Tempier R, Boyer R, Lambert J. in Canada. Journal Alcohol Studies. 2002;40[1].
- Sreevani R, Violet Jayamani J, Rajathi Brinda G. Stress Levels among Wives of Alcoholics and Non-alcoholics, Karnataka .The Nursing Journal of India. 2011;2(4):44–48.
- 17. Fakour M, Ganji DD, Abbasi M. Scrutiny of underdeveloped nanofluid MHD flow and heat conduction in a channel with porous walls. Case Studies in Thermal Engineering. 2014;4:202-214.
- 18. Bircher's, Dietrich Joan, E.Trapold Milton A. Wives of alcoholics. A treatment program outcome study. British Journal of Psychiatry. 2001;29:23-26.
- Gopalakrishnan Balaraman, et al. Farnesol alleviates diethyl nitrosamine induced inflammation and protects experimental rat hepatocellular carcinoma in Environmental Toxicology; 2021. Available:http://doi.org/10.1002/tox.23359

Peer-review history:
The peer review history for this paper can be accessed here:
https://www.sdiarticle4.com/review-history/73708

^{© 2021} Bharathi; This is an Open Access article distributed under the terms of the Creative Commons Attribution License (http://creativecommons.org/licenses/by/4.0), which permits unrestricted use, distribution, and reproduction in any medium, provided the original work is properly cited.